

=3

=3

==3

Thank you for your purchase from Ninja Mom Teaches

Ninja Mom Teaches Terms of Use:

Purchase of this item entitles the purchaser the right to reproduce the pages in limited quantities for classroom* use only.

* classroom includes Sunday School, Traditional School, and Homeschool (co-ops and Enrichment Classes Included.

Duplication for an entire school, an entire school system or commercial purposes is strictly forbidden without written permission from the author. Copying any part of this product and placing it on the internet in any form (even a personal/classroom website) is strictly forbidden and is a violation of the Digital Millennium Copyright Act (DMCA). These items will be located by Google and traced back to the publishing site.

If you would like to share this resources with another teacher, please purchase an additional license. It is my sincere hope that you enjoy this product and find it helpful! If you have any questions regarding this product, please do not. hesitate to contact me.

Katie

thedelightdirectedhomeschooler@gmail.com

https://www.teacherspayteachers.com/Store/Ninja-Mom-Teaches

www.thedelightdirectedhomeschooler.com

How to use the ARM Yourself Bible Study from Ninja Mom Teaches. A- Ask R- Read M- Meditate When you approach Scripture, come ready to receive. ARM yourself. Begin with prayer, continue to read, and meditate on what you have just read. What does it mean to meditate? Consider the inductive Bible study method: Observation: What do you see in the passage. What is the location? Who is the original audience? What is the original context or framework? When you are observing, you ask questions like: Who? What? When? Where? Interpretation: Understanding the original audience, location, and framework... what can you deduce from the passage? Ask questions like: Why? Application: Once you have observed and understood the author's intent and framework, how can you apply the passage to your life? Ask questions like: How?

====

3

3

3

8

3

3

8

3

====

3

3

3

3

8

===

8

3

= 3

==3

MEDITATE	DATE:	
Observations: What are the key words or phrases?	· · · · · · · · · · · · · · · · · · ·	* * * * * * * * * * * * * * * * * * * *
What observations do you have of this passage	_	}
\ \ \		}
Interpretation: Think about the original audience and author. Thi interpret this passage? What other verses does	ink about the original context. How would it bring to mind?	l you
\\		}
Application: How can you apply this passage to your life?		}
<u>* ~ ~ ~ ~ </u>		1

5

3

3

3

= 3

= 3

3

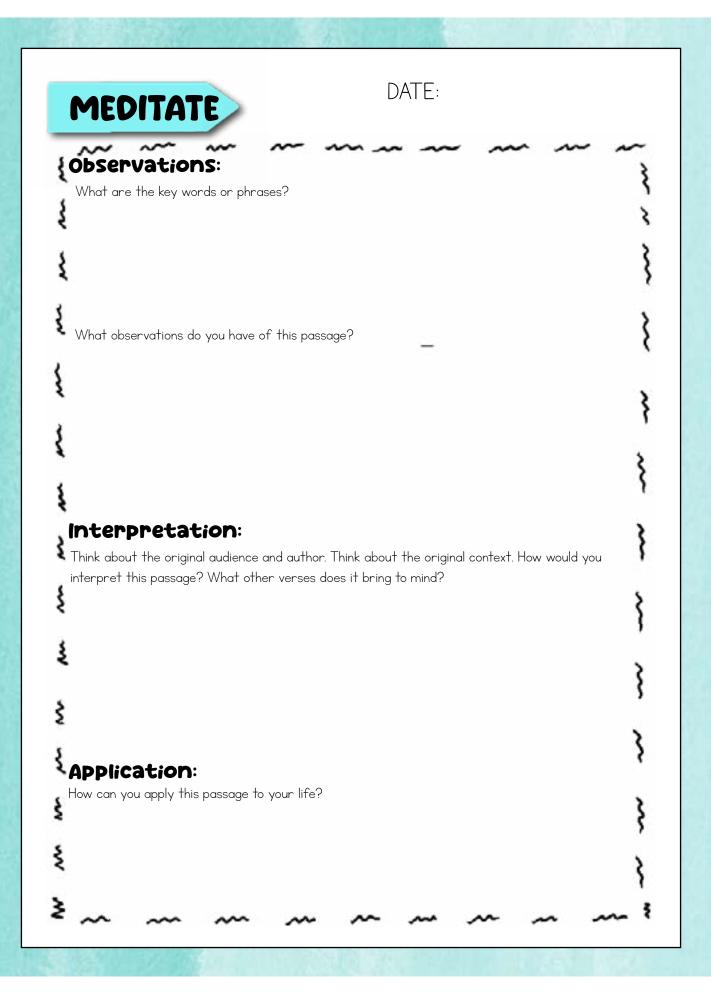
= 3

3

====

8 8

8



5

3

3

3

= 3

= 3

3


= 3

3

====

8 8

8



5

3

3

3

= 3

= 3

3


= 3

3

====

8 8

8



5

3

3

3

= 3

= 3

3


= 3

3

====

8 8

8



5

3

3

3

= 3

= 3

3


= 3

3

====

8 8

8



5

3

3

3

= 3

= 3

3


= 3

3

====

8 8

8



5

3

3

3

= 3

= 3

3


= 3

3

====

8 8

8



5

3

3

3

= 3

= 3

3


= 3

3

====

8 8

8



5

3

3

3

= 3

= 3

3

= 3

3

====

8 8

8

